HARDIN MARINE

625-4100i

USES REBUILD KITS: 625-4189 STD REBUILD KIT 625-4174 MASTER REBUILD KIT

1"NPT x 1-1/4 BARB FITTINGS."

TITLE:

BBC GEN 4 STARBOARD MOUNT SEA PUMP

www.hardin-marine.com

INSTALLATION INSTRUCTIONS:

1) INSTALL 625-4040 SPACERS INTO THE BACK OF THE SEA PUMP BRACKET.

2) INSTALL 7/16 x 2-1/2 LONG BOLT WITH WASHER INTO THE UPPER HOLE.

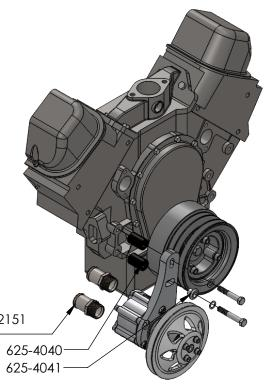
3) INSTALL 7/16 x 2-3/4 LONG BOLT WITH 625-4041 HAT WASHER AND 7/16 AN WASHER INTO THE BOTTOM HOLE.

4) THIS SEA PUMP WILL USE 625-2330 BELT.

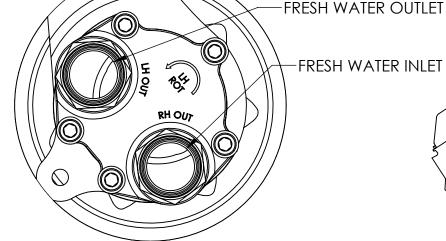
5) USING 5/8 SOCKET TORQUE BOLTS TO 45 FT. LBS..

6) PUMP SHOWN WITH 540-222151 FITTINGS IN THE BACK OF THE SEA PUMP. INSTALL FITTINGS USING LIQUID PIPE THREAD SEALANT.

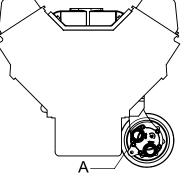
7) DETAIL A, SHOWN THE FRESH WATER INLET & OUTLET POSITION ON A STANDARD ROTATION ENGINE. FOR REVERSE ROTATION ENGINE, THE BUNG THAT IS LABELED "RH OUT" WOULD BE THE FRESH WATER OUTLET. SHOWN WITH OPTIONAL 540-222151

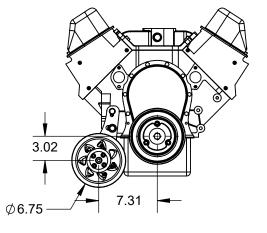


WARNING: WILL NOT WORK WITH CIRCULATING PUMP.









THIS DRAWING IS CONFIDENTIAL AND IS SUPPLIED ON EXPRESS CONDITION THAT IT SHALL NOT BE LENT, COPIED OR DISCLOSED TO ANY OTHER PERSON OR USED FOR ANY OTHER PURPOSE WITHOUT WRITTEN CONSENT OF HARDIN MARINE INC.. BREACH OF THIS CONTRACT WILL HOLD AND IT'S PRINCIPALS LIABLE FOR LOSS AND DAMAGES.