HARDIN 11 Industry Dr. Palm Coast, FL 32137 MARINE 386-445-2500 / FAX 386-445-1122

PART NO.

421-32

Ø4.18

OFF

TITI F.

## FLECTRIC POWER STEERING PUMP

www.hardin-marine.com

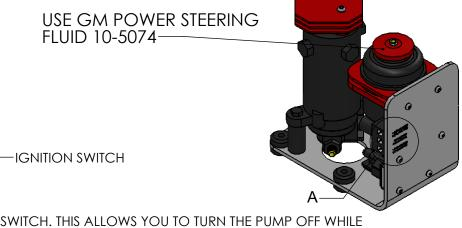
## NOTE:

10.91

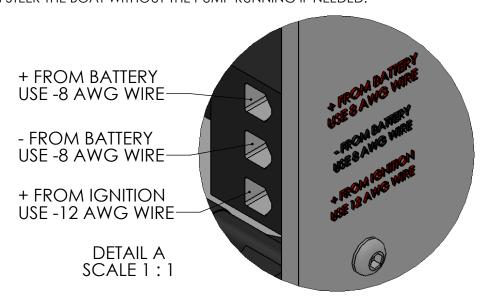
THIS PUMP CAN PULL UP TO 60AMPS OF POWER, ANYTHING LESS THAN 8 GAUGE WIRE WILL OVER HEAT THE PUMP AND COULD CAUSE AN ELECTRICAL FIRE.

## NOTE:

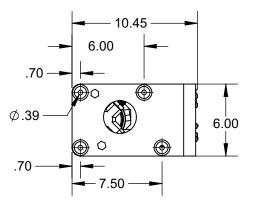
IT IS IMPORTANT THAT THE ELECTRIC PUMP IS INSTALLED IN A DRY AND WELL VENTILATED AREA. FRESH AIR IS IMPORTANT FOR COOLING!



MIN. 10 AMP SWITCH, THIS ALLOWS YOU TO TURN THE PUMP OFF WHILE STARTING THE MOTOR(S), DRIVING ON LONG STRAIGHT AWAYS OR WHEN IT'S NOT NECESSARY TO RUN. THIS IS A POWER ASSIST SYSTEM WHICH MEANS YOU CAN STEER THE BOAT WITHOUT THE PUMP RUNNING IF NEEDED.



-6 JIC HI-PRESSURE OUTLET-1/2 BARB LOW PRESSURE RETURN



THIS DRAWING IS CONFIDENTIAL AND IS SUPPLIED ON EXPRESS CONDITION THAT IT SHALL NOT BE LENT, COPIED OR DISCLOSED TO ANY OTHER PERSON OR USED FOR ANY OTHER PURPOSE WITHOUT WRITTEN CONSENT OF HARDIN MARINE INC.. BREACH OF THIS CONTRACT WILL HOLD ........ AND IT'S PRINCIPALS LIABLE FOR LOSS AND DAMAGES.