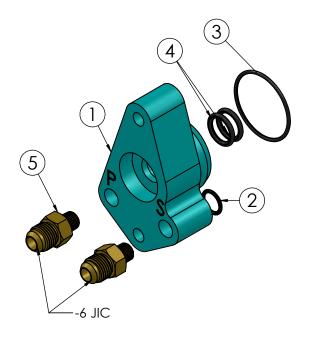
HARDIN MARINE

11 Industry Dr. Palm Coast, FL 32137 386-445-2500 / FAX 386-445-1122 PART NO. 135-1040

TITLE:

BRAZIL VALVE

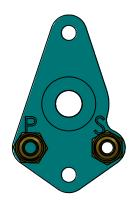
www.hardin-marine.com

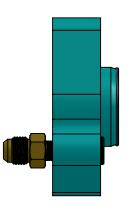



ITEM NO.	PART NUMBER	DESCRIPTION	QTY.
1	135-1040	VALVE, BRAZIL	1
2	625-1013	O-RING	1
3	625-1029	O-RING	1
4	625-1113	O-RING	2
5	625-2122	FITTING, 1/8NPT MALE TO -6JIC	2

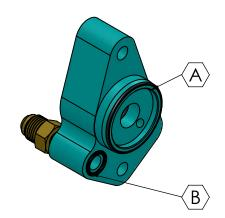
INSTALLATION INSTRUCTIONS:

- 1) BOTH #4 ORINGS COME INSTALLED IN THE VALVE.
- 2) VERY IMPORTANT #3 O-RING SEALS AGAINST THE BOTTOM OF THE VALVE, AS SHOWN IN FIG. A. IF YOU SLIDE IT OVER THE VALVE, FIG B, IT WILL NOT SEAL!. INSTALL INTO THE BOTTOM OF BRAZIL SHUTTLE VAVLE.
- 3) FIG. C SHOWS #2 O-RING IS AROUND THE "S" PORT. LOOK INSIDE THE BRAZIL YOU WILL SEE A COUNTER BOARD THAT IT SITS INTO.
- 4) O-RING SERVICE KIT 135-1041.









THIS DRAWING IS CONFIDENTIAL AND IS SUPPLIED ON EXPRESS CONDITION THAT IT SHALL NOT BE LENT, COPIED OR DISCLOSED TO ANY OTHER PERSON OR USED FOR ANY OTHER PURPOSE WITHOUT WRITTEN CONSENT OF HARDIN MARINE INC.. BREACH OF THIS CONTRACT WILL HOLD AND IT'S PRINCIPALS LIABLE FOR LOSS AND DAMAGES.

HARDIN MARINE

11 Industry Dr. Palm Coast, FL 32137 386-445-2500 / FAX 386-445-1122

PART NO. 135-1040

TITLE:

BRAZIL VALVE ADAPTER INSTALLATION

